

2020 RESULTS

Setting the stage for accelerated growth...

TP ICAP Midcap
Conference

May 11-12, 2021

2020: big changes, strategic execution

STRATEGIC PLAN

the reference platform for AI language understanding



SaaS

€100MM in

SaaS-based revenue in **2024**



US

Primary growth driver and ~60% of revenue in 2024



Scale First

Through "sales+growth"

model and partners

(channel & technology)

Highlights: transformation and growth in all strategic focus areas

Strengthened business from

C-level

through

frontline







Lowlights – overall revenue -8% (€2.7MM) driven by perpetual license decline

Y/Y and Path To Lead Compares

Year ended 31 Dec	2019 €/m	2020 €/m	Δ
Total revenues	33.7	30.6	-9%
Total costs	(28.2)	(32.5)	15%
COGS	(11.0)	(11.8)	8%
S&M	(8.6)	(11.7)	36% 4%
G&A	(8.6)	(8.9)	
EBITDA	5.5	(1.9)	
EBIT	(2.9)	(9.5)	
Net Result	(1.0)	(5.4)	
Net Financial Position	2.8	(20.9)	(23.7)
Shareholder's Equity	20.9	44.6	23.7

Path to Lead	PTL 2020	ACT 2020	Δ
Total Revenues	33.3	30.6	-8%
Revenues ROW	27.8	25.2	-9%
Revenues US	5.5	5.5	0%
EBITDA	2.1	(1.9)	

- Revenues decrease in perpetual driven mainly by Covid impact in government Defense & Intelligence sector
- Cost increase driven by US sales & marketing investment
- Strong Net Financial Position through
 €28.2M capital increase August 2020
 & proceeds from €5.4M CY4Gate
 stake June 2020
- Cash & cash equivalents equal to
 €54.0M vs. €21.7M in 2019

Strong shift to recurring revenue

Revenue stream	FY 2019	%	FY 2020	%	Var	Var %
Recurring revenues	15.4	46%	15.5	51%	0.1	1%
Subscription	10.5	31%	11.3	37%	0.8	8%
Maintenance	4.9	15%	4.2	14%	(0.7)	-15%
Perpetual license	3.4	10%	1.3	4%	(2.0)	-60%
Professional Services	11.3	34%	10.7	35%	(0.6)	-5%
*Other	3.6	11%	3.1	10%	(0.5)	-15%
TOTAL REVENUES	33.7		30.6		(3.1)	-9%

- Subscription plus maintenance more than half of total revenue
- Subscription revenue
 - 89% of total license revenue
 vs. 76% in 2019
 - 44% (€4.9M) new customer revenue
- Maintenance to subscription
 ~€0.4MM
- Revenues decrease in perpetual and professional services
- Channel revenue of €4.0M, or ~14% of overall

^{*}Other inclusive of Hosting, Grants and Other

North America growth accelerates...

Revenue

+39% YoY

and on track to PTL

NA comprises

20%

Of global revenue vs. 13% in 2019

New customers comprise

52%

of total revenue

Subscription

60%

Of total revenue

22%

Of maintenance revenue converted to subscription

Major new customer wins





AP

58%

Headcount growth in US

Scale partner growth



2020 Highlights

- Partner revenue + 32% YoY and 14% of total revenue vs.
 9.5% in 2019
- ~ 80 total deals
- Strong partnerships with key players...Accenture, Deloitte, Capgemini, Atos and Regional Partners
- New deals with vertical BPOs and VARs



Training & Certification

- YoY results:
 - Rookies > 2x
 - PRO partners > 4x
 - Rookie to PRO conversion rate 2x increase
- 85 PRO Certified able to independently design and implement projects for clients.

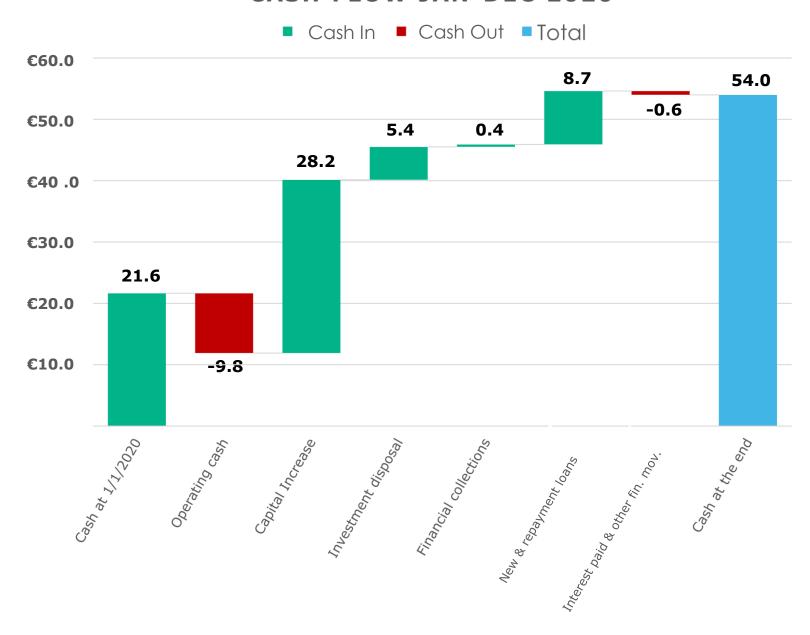
From **EBITDA to Net Results**:

2020 vs. 2019

Year ended 31 December	2019 €/m	2020 €/m	Δ
EBITDA	5.5	(1.9)	(7.4)
Amortization of Intangible Assets	(8.1)	(7.3)	0.8
Amortization of Tangible Assets	(0.2)	(0.2)	0.0
Depreciation	(0.0)	(0.1)	(0.1)
EBIT	(2.9)	(9.5)	(6.6)
Financial Income/(Expense)	(0.6)	(0.5)	0.1
Exch. Gains / (Losses) unrealized	0.4	(1.6)	(2.0)
Capital gain from disposal	2.2	5.1	2.9
Results before Taxes	(0.8)	(6.4)	(5.6)
Taxes	(0.2)	0.9	1.2
Net Result	(1.0)	(5.4)	(4.4)

- Amortization mainly R&D costs (€5.1M in 2019 and €5.8M in 2020); net decrease with end of amortization of consolidation difference resulting from acquisitions
- Capital gain +€2.9M
- **€5.1M** capital gain from CY4Gate
- **€2.2M** in 2019 from Admantx SpA
- Unrealized exchange loss of (€1.6M)
 related to €/\$ exchange rate impacting intercompany exposure

CASH FLOW JAN-DEC 2020



- Overall cash position increased €32M over the course of the year, driven by growth capital raise and loans
- 2020 operating cash burn at
 -€9.8M
- 2020 end cash position of €54.0M
- On track to expected 2021
 cash consumption, but will consider accelerated investment

Building momentum throughout 2020

24-Feb: CEO

04-Mar: COO

09-March: Italy lockdown

Q1

09-June: Path to Lead announced

19-June: CY4Gate sale

Q2

30-July: €25MM in strategic growth capital

05-Aug: CMO

05-Aug: CRO

04-Sept: CPO *C-team complete*

Sept: Global alignment and organization

Q3

05-Oct: expert.ai brand change

17-Nov: Launch of Studio & Edge API

30 Dec: US wins – Patra, Aegis, the AP, others

2020 Ending H/C: R&D double, marketing triple, US

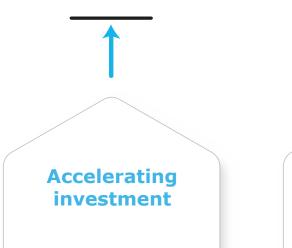
sales, product/growth ops

EOY: Considering launch of IFRS

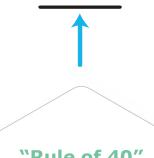
Q4

Path to Lead

	2020	2021	2022	2023	2024
	Setting the Stage	Ramping Growth		Rule of 40 & Platform Leadership	
Total revenues	30.6	34	48	68	100
YoY Growth		12.9%	38.4%	43.6%	45.8%
EBITDA		(5)	(0.4)	9	22



Platform Release, US Focus, Bottoms up Development



"Rule of 40" free cash flow generation

2021 focus



Scale First

Value direct core verticals

Channel/Technology

Sales + Growth model



Product Leadership

NL API

Platform



Agile Execution

Fast, focused, bold



Team of Teams

Team above self

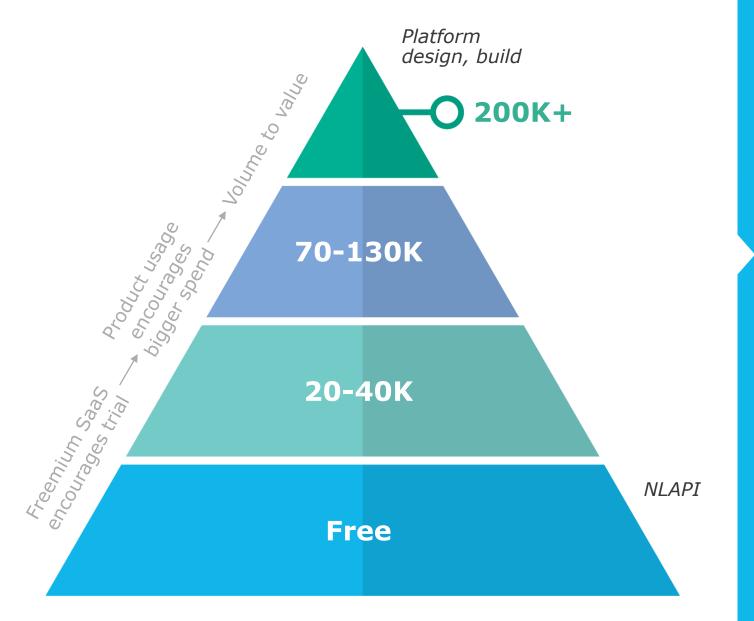








Sales + growth



- Sales top-down vertical focus
- Growth bottoms up
- Expanding to **developers** seeking deep language understanding capability
- 600+ NL API registrations
- **197** unique users
- **1,004** participants in Hackathon
- 1st paid NLAPI user with €40k ACV
- Community leader started 3/8
- Community platform launched 3/15

State of AI



Gartner

2021 Strategic Roadmap for Enterprise AI: Natural Language Architecture

Enterprises must shift from tactical to strategic use of Natural language...using composite AI.



Gary Marcus

The Next Decade in AI

...knowledge-driven,
reasoning-based
approach...provide the
substrate for a richer, more
robust AI than is
currently possible.



Simple & Efficient NLP

Sponsored by GOOG

...recent research efforts
have...failed to identify sources
of empirical gains in models,
often failing to...justify the
model complexity beyond
benchmark performance.



State of AI



Neurips 2020

Sponsored by AMZN

ML comes with several drawbacks, such as the need for large amounts of training data and the lack of explainability.

44.

Judea Pearl

Turan Award winner

AI systems based only on amassing and blindly processing large volumes of data are **doomed to fail.**



Yeijin Choi

University of Washington

...we cannot just get there
by making the tallest
building in the world

taller. Therefore, GPT-4, -5, or -6 may not cut it.







Accuracy on the task

This is often the main KPI considered by data-scientists.

Accuracy on datasets is obviously an important evaluation criteria!

But...

Each time, a different combination of these factors is key for a project success.

Scalability

Latency when used in production

Robustness to

Explainability / Interpretability

Robustness to noisy data

Document fidelity

Deployability

Use case applicability

Robustness to "real-world variations" of data distribution

Account variations" of data distribution

Compute Control

Carbon Carbon

Carbon

Carbon

data
n

Computational cost or train

computational cost or train

computational cost or train

computational cost or train

in train

computational cost or train


in train

computational cost or train

computational cost or train

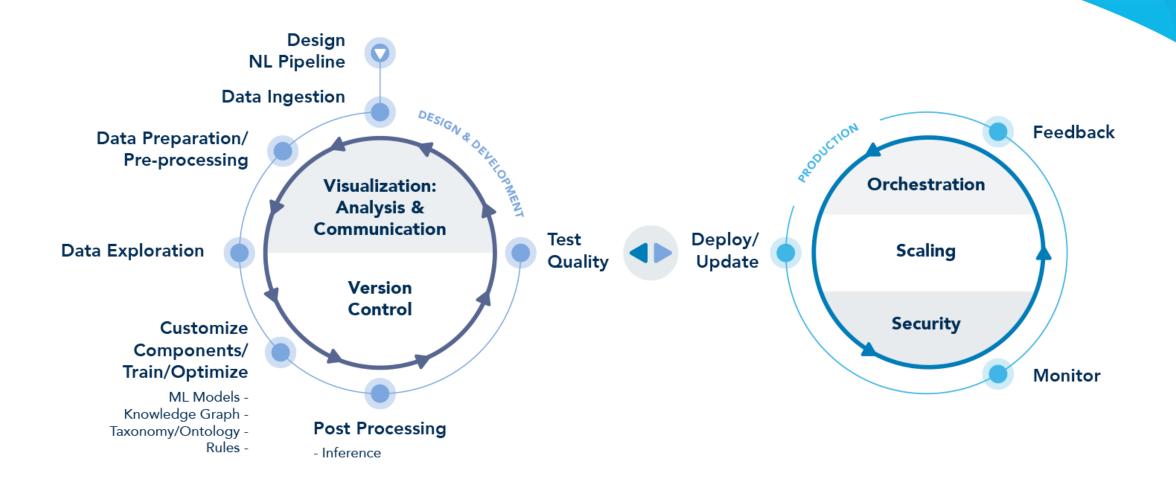
in train

Defining a category...



- New category: full platform for **NLU**
- Focus on unstructured
 language data
- End to end platform to power language understanding in any application or process across any domain

expert.ai platform



New market messaging



make everyone expert at what they do

language is data

unlock the value of language

transform language into knowledge

mimic expert reasoning

for the expert enterprise

human in the loop

scale your

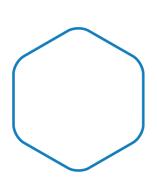
power language understanding in any application

understand text experts

no experiments, just results

provide expertise at scale

AI is software



The Time is Now

Market moment

Huge opportunity

Unique competitive advantage

Team to win